

# Product datasheet

info@arigobio.com

# ARG66175 anti-Peroxiredoxin 1 antibody

Package: 100 μg Store at: -20°C

### Summary

Product Description Mouse Monoclonal antibody recognizes Peroxiredoxin 1

Tested Reactivity Hu, Ms, Rat
Tested Application ICC/IF, WB

Specificity The antibody detects endogenous Peroxiredoxin 1 protein.

Host Mouse

**Clonality** Monoclonal

Clone 8E7

Target Name Peroxiredoxin 1

Species Human

Immunogen Recombinant Protein of Human Peroxiredoxin 1.

Conjugation Un-conjugated

Alternate Names EC 1.11.1.15; TDPX2; PAG; PRX1; MSP23; Natural killer cell-enhancing factor A; Peroxiredoxin-1; PRXI;

NKEFA; PAGA; PAGB; Proliferation-associated gene protein; Thioredoxin peroxidase 2; NKEF-A;

Thioredoxin-dependent peroxide reductase 2

## **Application Instructions**

Application table	Application	Dilution
	ICC/IF	1:100 - 1:200
	WB	1:1000 - 1:3000
Application Note	* The dilutions indicate recommended starting dilutions and the optimal dilutions or concentrations should be determined by the scientist.	

#### **Properties**

Form Liquid

Purification Affinity purification with immunogen.

Buffer PBS (pH 7.4), 0.02% Sodium azide and 50% Glycerol.

Preservative 0.02% Sodium azide

Stabilizer 50% Glycerol

Concentration 1 mg/ml

Storage instruction For continuous use, store undiluted antibody at 2-8°C for up to a week. For long-term storage, aliquot

and store at -20°C. Storage in frost free freezers is not recommended. Avoid repeated freeze/thaw cycles. Suggest spin the vial prior to opening. The antibody solution should be gently mixed before use.

#### Bioinformation

Gene Symbol PRDX1

Gene Full Name peroxiredoxin 1

Background This gene encodes a member of the peroxiredoxin family of antioxidant enzymes, which reduce

hydrogen peroxide and alkyl hydroperoxides. The encoded protein may play an antioxidant protective role in cells, and may contribute to the antiviral activity of CD8(+) T-cells. This protein may have a proliferative effect and play a role in cancer development or progression. Four transcript variants encoding the same protein have been identified for this gene. [provided by RefSeq, Jan 2011]

Function Involved in redox regulation of the cell. Reduces peroxides with reducing equivalents provided through

the thioredoxin system but not from glutaredoxin. May play an important role in eliminating peroxides generated during metabolism. Might participate in the signaling cascades of growth factors and tumor necrosis factor-alpha by regulating the intracellular concentrations of H(2)O(2). Reduces an

intramolecular disulfide bond in GDPD5 that gates the ability to GDPD5 to drive postmitotic motor

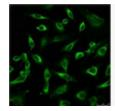
neuron differentiation (By similarity). [UniProt]

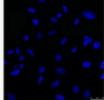
Calculated Mw 22 kDa

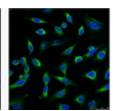
PTM Phosphorylated on Thr-90 during the M-phase, which leads to a more than 80% decrease in enzymatic

activity.

#### **Images**



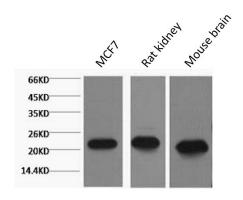




#### ARG66175 anti-Peroxiredoxin 1 antibody ICC/IF image

Immunofluorescence: HeLa cells stained with ARG66175 anti-Peroxiredoxin 1 antibody (green).

Left: Target. Middle: DAPI. Right: merge image.



#### ARG66175 anti-Peroxiredoxin 1 antibody WB image

Western blot: 1) MCF7, 2) Rat kidney, and 3) Mouse brain lysates stained with ARG66175 anti-Peroxiredoxin 1 antibody at 1:2000 dilution.